NEVADA IS MORE MINERALS, RESOURCES & ALLURE IN THE SILVER STATE

Rob Ghiglieri Administrator


June 25, 2024 SelectUSA Summit

Minerals.nv.gov



Nevada's Mining

>170 Years of Mining History Current or Past Production of: Gold, Silver, Copper, Lithium, Barite, Gypsum Clays, Limestone, Magnesite, Iron, Lead, Zinc, and many more Stable Permitting Environment World Renown Mineral Endowment



Canada's Fraser Institute

"Top 15 among all think-tanks worldwide"

"Global Go To Think Tank Index" University of Pennsylvania

Why does it matter?

- Canada holds major global influence on mining investment.
 - Fraser Institute is the top-rated Think Tank in Canada.

Nevada Always Upper Echelon



i 🐼 Best Practice Mineral Potential Index



Source: Fraser Institute Annual Survey of Mining Companies 2022/2023 infographics

History of Nevada's Ranking

Years in which Nevada ranked 1st place

1998, 1999, 2000, 2001, 2002, 2003, 2018, 2020, 2022 2014,

2023 Nevada Ranked 2nd

Carson City

EVADA

Whitne

1997 First year Fraser produced "Annual Survey of Mining Companies"

2013 Top 10 **Only year** since creation of survey in which Nevada slipped from top 5

All other years, Nevada was ranked in the Top 5 Investment Attractiveness Index

WHY NEVADA?



Nevada scored a perfect 100 in the Policy Perception Index in 2022.

86%


of respondents expected to get their exploration permits in Nevada in fewer than 10 months.

43%

of respondents indicated that they actually obtained their permits in fewer than two months.

7TH

The Tax Foundation ranks Nevada as seventh for best State Business Tax Climate



FINAL REPORT SEPTEMBER 2023

Recommendations to Improve Mining on Public Lands

veloped by the Biden-Harris Administration's ragency Working Group on Mining Laws, ations, and Permitting



"Update and adopt the BLM-NV permitting process model as standard operating procedure nationwide"

Nevada Leads the U.S.





Nevada's Gold Production

#1 Gold producer in US

78% of US Gold production

>217 million ounces produce since 1989

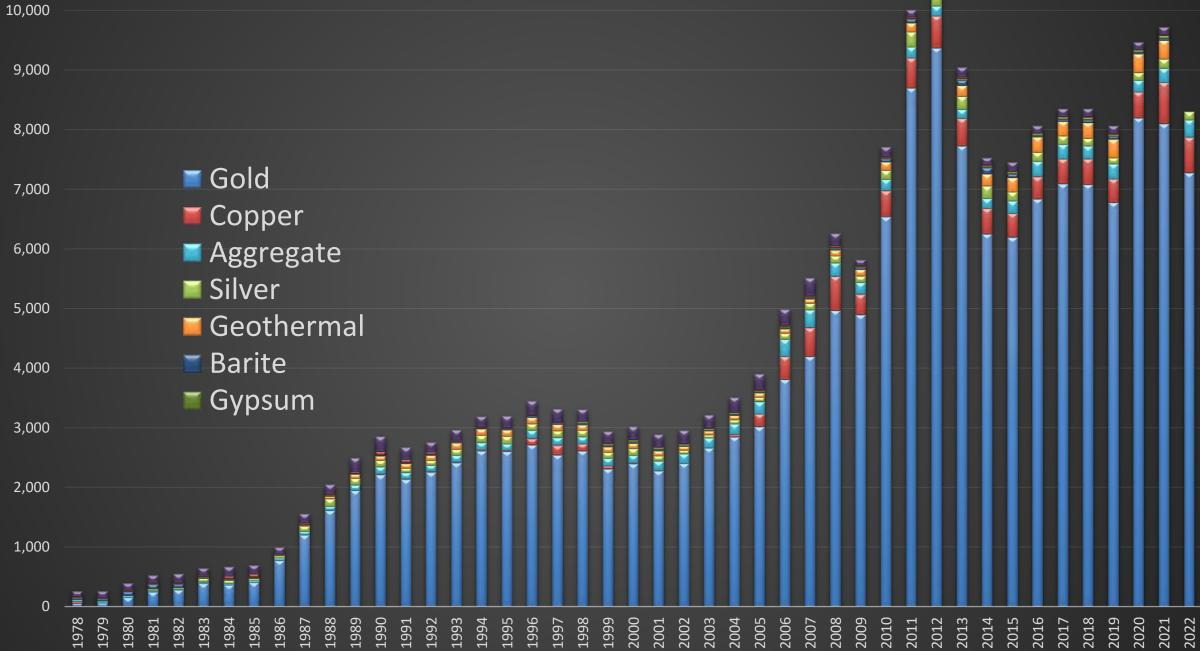
>184 million ounces in mine resources (measured, indicated, and inferred) Base Metals

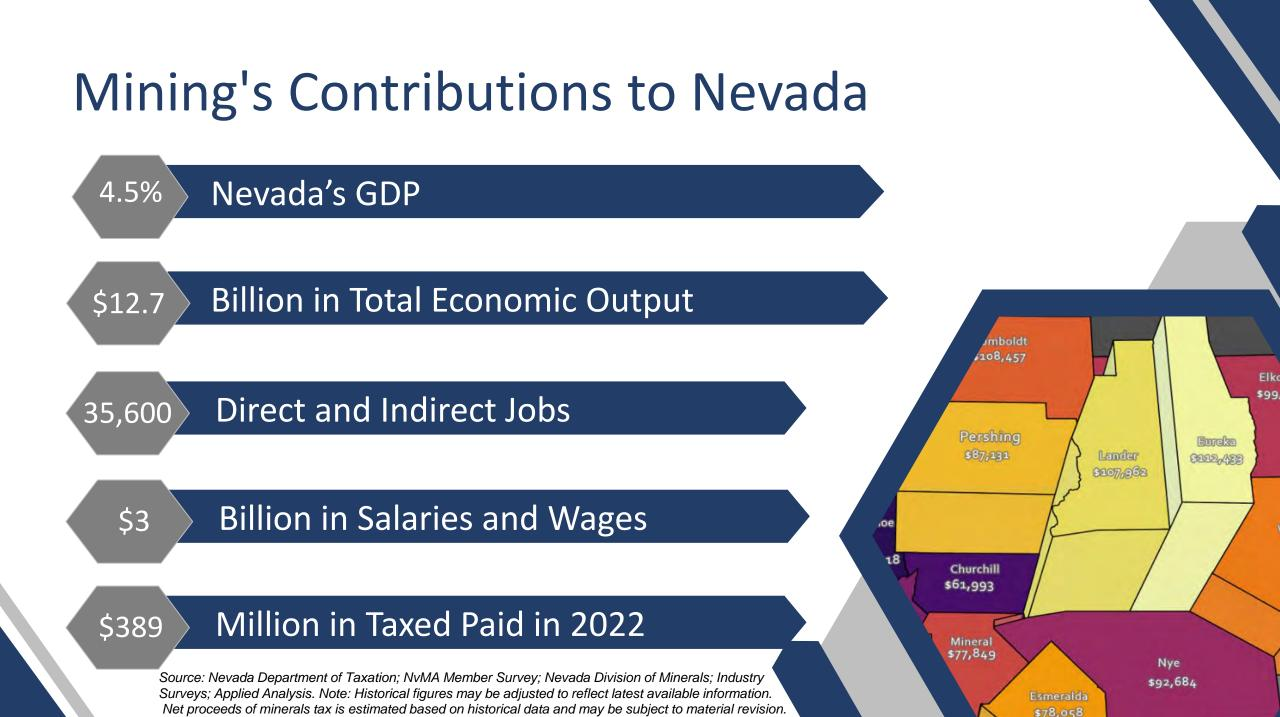
> Yerington Robinson Eureka Tonopah Pioche/Bristol Potosi **Battle Mountain Mountain City**





Nevada Mineral and Energy Production Values 1978 - 2022





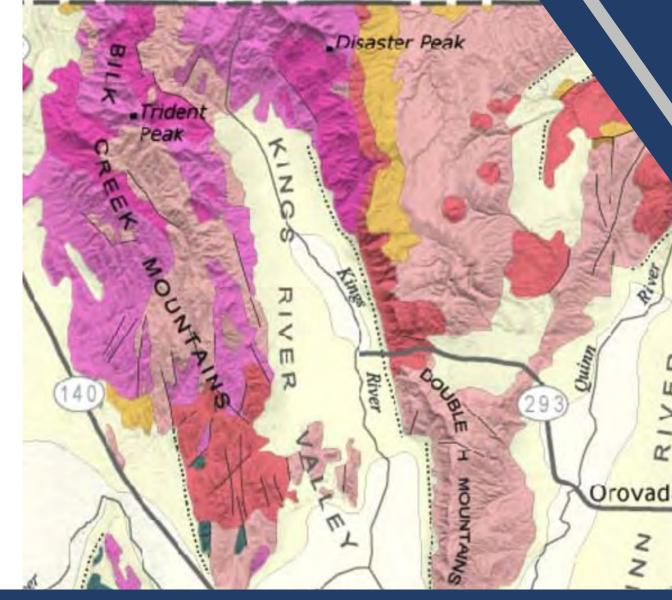
Nevada's Critical Minerals

32 known critical minerals in Nevada

Past or present production

- Antimony
- Arsenic
- Barite
- Beryllium
- Fluorspar

- Lithium
- Magnesium
 - Manganese
- Tungsten
- Zinc



Nevada'ş Vanadium

The ONLY Vanadium Mine Permitted in the U.S.

Received ROD in **2023 NO** Advertise Comments

Currently **132 Million Pounds** of Vanadium Over The Life of The Mine

> Key for Vanadium Redox Flow Battery Technology

Nevada's Lithium

Only Lithium producer in United States

Largest lithium Mine in North America under development

Two late-stage exploration projects in the mine permitting process

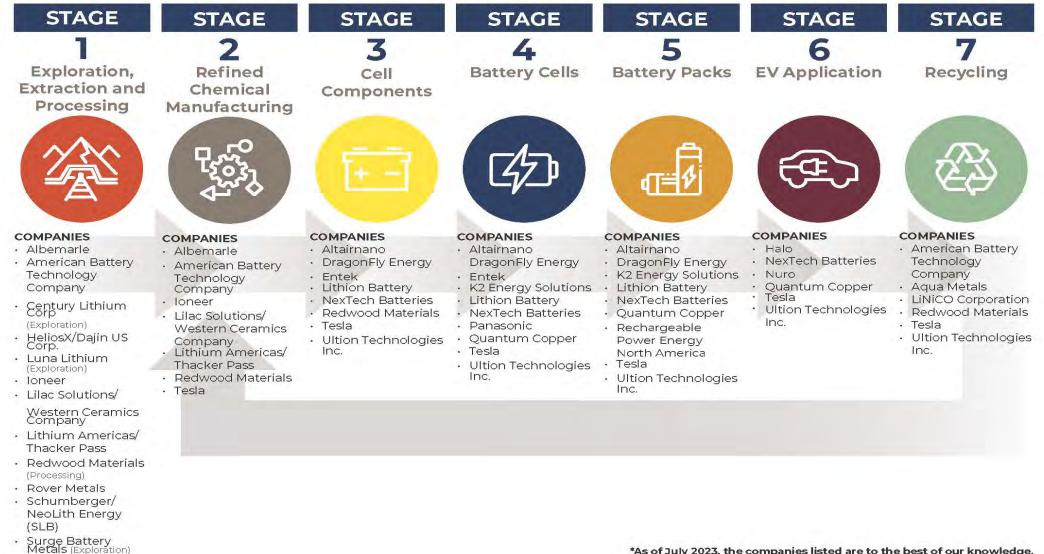
Estimated **113 Million** Metric Tons of lithium in resources already discovered



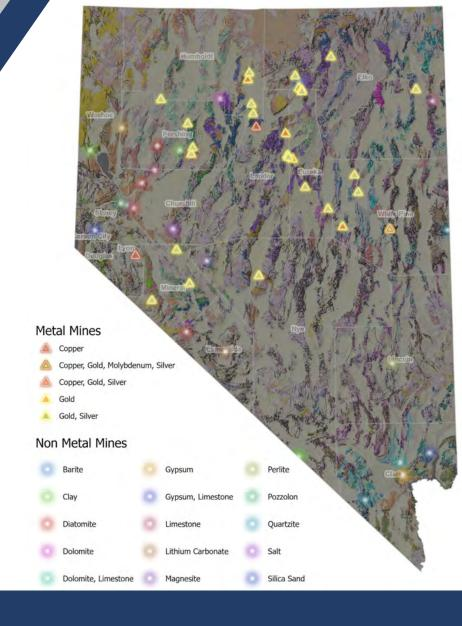
NEVADA Lithium Capital of North America

Nevada Governor's Office of ECONOMIC DEVELOPMENT

Empowering Success



*As of July 2023, the companies listed are to the best of our knowledge. To be listed, please contact: Carli Smith: c.smith@goed.nv.gov.



Nevada's Players

The Highest Level

Gold/Silver Companies

- Nevada Gold Mines
- Kinross
- SSR Mining
- Argonaut Gold
- Calibre Gold
- KGHM
- Coeur
- i-80 Gold

Copper Companies

- KGHM
- Nevada Gold Mines
- Freeport McMoRan

- McEwen Mining
- Hycroft Mining
- AngloGold Ashanti
- Klondex
- Hecla
- Orla

- Centerra Gold
 - And many more

- Rio Tinto
- Hudbay Minerals
- Pathfinder

Nevada's Benefits





Workforce with Knowledge and Expertise

%

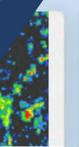
Stable Permitting Environment

Unpresented Mineral Endowment

Great Tax Structure

en Data Site **NDOM Home Page**

Featured Content!



The Nevada Mineral

Production Experience!!

View and filter annual

production data for Nevada.

Explore

wada Production Data 1987 - 2021

ims active... atial ns densit..





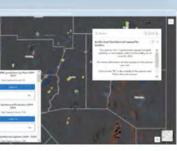
Nevada Mining Claims



Historic Mineral Production in Nevada

To spatially display historic mineral production in Nevada.

Explore



OGG Production and Well Nevad

Nevada's **Open Data Site**

All Publicly Available Data in <u>ONE</u> Location

ndomdata.com

- Claims
- Notices
- Plans
- Production
- **Critical Minerals**
- Oil & Gas
- Geothermal
- Historic Data

- Public Land Issues
- Education and Outreach
- Links to other important sites
 - FREE DOWNLOADABLE DATA



Nevac

Sumi

View act

for Net

Nevada Connections BOOTH 125

- Office of Governor Lombardo
- Division of Minerals
- Governors Office of Economic Development
- Northern Nevada Development Authority
- City of North Las Vegas
- City of Henderson
- Clark County Economic
 Development
- University of Nevada, Reno
- Humboldt Development Authority
- Department of Agricultural
- And More

